

REVIEW ARTICLE

ISSN:2394-2371 CODEN (USA):IJPTIL

Comprehensive molecular and clinical databases and repositories of influenza

Mridul Joshi , Manali Datta*

Amity Institute of Biotechnology, Amity University Rajasthan, Jaipur-303002, Rajasthan India

*Corresponding Author: mdatta@jpr.amity.edu

ABSTRACT

A member of Orthomyxoviridae, influenza virus is the causative agent of respiratory tract illness and is prevalently seasonal. Influenza is contagious illness affecting the nose, throat, and lungs. There are four types of influenza viruses: A, B, C and D. Furthermore, type A is subdivided based on two surface proteins of the virus: the hemagglutinin (H) and the neuraminidase (N). There are 18 different hemagglutinin subtypes and 11 different neuraminidase subtypes. There are several questions related to antigenic type, origin, year of isolation and virulence that need to be answered to better understand the evolution and infection of the influenza virus. Various databases are available, which compiles the research work by virologist and medicos. The paper summarizes about the different primary secondary and tertiary databases and resources available related to influenza. Repositories disseminating knowledge about the prophylaxis and therapeutic protocols available are discussed in detail. The paper will be a valuable resource for influenza researchers and medicos to select and apply the appropriate knowledge.

Keywords: - Virus, Antigen, Virulence, Database, Prophylaxis.

INTRODUCTION

Influenza virus is one of the main causes of With such widespread data pertaining to the virus prevalent epidemics and pandemic in the world [3-7], many repositories have been established. [1-2]. Although pandemics do not happen often, they are major reason of widespread mortality. Form a key resource for efficient emergency

*Corresponding Author: Dr. Manali Datta Amity Institute of Biotechnology, Amity University Jaipur-303002, Rajasthan, India E.Mail: mdatta@jpr.amity.edu Article Published: Jan-March 2017 In Special Issue released on Vet-Medico CME on Influenza Preparedness & Control, Organized by Amity University, Jaipur in collaboration with SMS Medical College, Jaipur on 06th -7th April 2017 [3-7], many repositories have been established. Maintenance of accurate data for influenza may form a key resource for efficient emergency management protocols. Databases can be classified on the basis of type of information it hosts. Primary databases contain experimentally derived data such as nucleotide sequences, protein sequences and three dimensional structures. Secondary databases are constituted by the analysis of primary data. Tertiary databases combine information from various primary databases and amalgates the data for the benefit of researchers [8]

Lately, cutting edge deep-sequencing projects for influenza virus genomes (Fig 1) has generated immense data and the databases have collected and presented it with clinical characteristics to understand evolutionary trends with public health significance. In this mini review, we discuss some of the public databases which are designed to create awareness and may be accessed by general public with ease.

Influenza info for health professionals

University of Auckland has created an information portal, Influenza info for Health Professionals

(http://www.influenza.org.nz/antivirals) whereby, it details about the different immunization procedure and drugs available. The immunization for adults and children are different and hence dosage variation is evident. Additionally, influenza vaccination recommendations vary between countries. The United States (U.S.) recommends annual vaccination for all persons from 6 months of age. The site updates the vaccines available as per seasonal strains in US.

For example, it was clarified that vaccine available in 2017 (InfluVac) will offer protection against A(H1N1): an A/Michigan/45/2015

(H1N1) - like virus (new strain), A (H3N2): an like A/Hong Kong/4801/2014 (H3N2) _ and B/Brisbane/60/2008 - like virus and virus another quadrivalent vaccine available will be effective against B/Phuket/3073/2013-like virus. The efficacy and effectiveness of influenza vaccines has also been discussed in the site. New Zealand data from the SHIVERS study have shown that the influenza vaccine used during the 2014 influenza season was around 53% effective (95% confidence intervals, 28-70%) at preventing influenza-related presentations to general practice and 52% effective (27%–68%) preventing hospitalisations overall. In the 2015 season the influenza vaccine was around 36% effective (95% confidence interval, 11-54%) at preventing influenza-related presentations to general practice and 50% effective (20% - 68%)preventing influenzarelated hospitalisations overall.

As antiviral medications are effective only for the treatment and prevention of influenza but cannot replace influenza vaccination which is suggested stratagem for the control of epidemic. The neuraminidase inhibitors are the preferred class of antivirals approved for use in New Zealand. They include TAMIFLU® (oseltamivir)

and RELENZA® (zanamivir) which are active against influenza A and B viruses. The website details about the chemoprophylaxis protocol, it also gives information regarding precautions and hazards during pandemics at medicos and non medicos at home and hospital [10-13].

FluID

A comprehensive database named FluID (http://www.who.int/influenza/surveillance_

monitoring/fluid/en/) presents regional influenza epidemiological data into and connects everything in a single global database. FLUID associates existing data and databases and may additionally be used to upload data via national focal points through a web-based interface. Both qualitative and quantitative data monitoring global trends, spread, intensity, and impact of influenza may be explored in this platform (Fig II).

The Global Influenza Programme of WHO provides a global platform for influenza surveillance information reporting, analysis and presentation. The information is shared through FluNet and FluID by the Global Influenza Surveillance and Response System (GISRS) and national epidemiological institutions [14-15].

The data is freely accessible to health policy makers and facilitate establishment of informed decisions regarding the management of influenza. Data is represented in the forms of graphs maps and tables (Fig.III).

Influenza Research Database (IRD)

The Influenza Research Database (IRD) (https://www.fludb.org/brc/home) is a freely available, National Institute of Allergy and

Infectious Diseases (NIAID) funded resource. IRD works in collaboration with centres of excellence for influenza research and surveillance (CEIRS), J.Craig Venter Institute, Immune Epitope Database and Analysis Resource (IEDB), SDI and Cold Spring Harbor Laboratory, the European Bioinformatics Institute, and the Gene Ontology Consortium (Reactome) for data generation and storage.

IRD facilitates an understanding of the influenza virus and its interactions with different hosts. This resource contains the surveillance data for different host organisms, human clinical data associated with specimen information, and associated genomic and proteomic data for influenza viruses. It also links host surveillance and clinical data to sequence and phenotypic data for all well characterized influenza virus strains. The IRD also supplements а suite of bioinformatic analysis tools and workbench so that researchers may store lists of important data selected from that available on IRD. The suites encompasses functions like phylogenetic analysis, point mutations identification, alignment and annotation of proteins and peptide fragments classifications, metadata analysis and risk assessment [16].

FluWeb

FluWeb Influenza Historical Resources Database (http://influenza.sph.unimelb.edu.au/) was developed with the aid of a research grant from

the National Health and Medical Research Council (NHMRC) of Australia and is hosted by the School of Population Health, University of Melbourne. It details number of rare and valuable sources of data regarding past influenza outbreaks.

Resources available in this database are of two categories:

- 1. Content from rare historical sources that are no longer copyrighted.
- 2. Widely available/contemporary resources with bibliographic reference

The primary resource has been presented in form of fully downloadable version specifying influenza history in Great Britain and Ireland with statistics, bacteriology, clinical features, prophylaxis and epidemiology of the outbreak and outbreaks in Africa, Asia , Europe and USA in 1918-19 [17]

The database may also be searched for specific data based on data type, population type and size, recording methods, spatial type, country and time frame (Fig IV). It is an easy to use interface and the output is presented in table containing data downloadable format.

FLUomics Database

FluOMICS (http://www.fluomics.org/news.html) is a tertiary database developed by US investigators for prediction of influenza virus pathogenesis. A systems biology based approach was employed to identify the key host genes and networks that are involved in the early stages of influenza virus infection and influence viral pathogenicity. Specifically, the platform serves as a repository of data on changes to the transcriptome, epigenome, proteome (including post-translational modifications) and the metabolome along with functional genomics (RNAi and cDNA) The methodology additionally identification of biomarkers employed for predicting pathogenic potential of new strains, prediction of populations may prone to disease based on genetic variability and exploration of interventions. The laboratories therapeutic involved in updating information for this site are, Icanhn school of medicine, Mount Sinai, Salk institute of biological sciences, Northwestern university, University of California and Oregon state university [18]

EpiFlu[™] Database

Under the aegis of GISAID initiative, a knowledge sharing platform , FpiFlu database was developed by Max-Planck-Institute. It is the one of the most comprehensive and exhaustive collection in terms of influenza metadata, both clinical and epidemiological. Its functionality continues to be tailored to the needs of influenza researchers from both the human and the veterinary fields. Within the first year of its operation, thousands of users have made EpiFluTM database their primary source for novel data that contains a complete collection of all data

from other public sources as well as unique data not found elsewhere [19-20].

Influenza viruses database (IVDB)

The Beijing Institute of Genomics (BIG), Chinese Academy of Sciences (CAS) is the key institute in generation of

IVDB(http://influenza.big.ac.cn/). It currently influenza contains 43,874 virus nucleotide sequences, 53,983 CDS sequences and 53,983 protein sequences IVDB has created a knowledge and analysis platform for genetic, genomic, and phylogenetic studies of the virus. A searching system is developed for users to retrieve a combination of different data types by setting It various search options. has enabled investigation of the transmission and evolution of viral strains globally.

IV Sequence Distribution Tool (IVDT) has been employed to study geographic distribution of the viral genotypes and to correlate it with epidemiological data (Fig V) [21-22].

Another resource for primary information is the Influenza virus resource (https://www.ncbi.nlm.nih.gov/genome/viruses/v ariation/flu/). It encompasses genome sequencing information from NIAID and Genbank. It also features annotation tools for unknown viral sequences [23-24]. Analysis tool for influenza virus surveillance (ATIVS) is a server which enables surveillance on the basis of genotypes and antigenic shifts in influenza strains. ATIVS can analyze both serology and sequence inputs [25].

CONCLUSION

Influenza databases and resources have enabled us to access data to both scientists and medicos alike. It has provided much needed information from where the scientist may utilize the knowledge for drug design and development whereby the medicos may further it for clinical trials. The accumulation of vast data in databases has given the researchers a template to start their research and is highly beneficial.

REFERENCES

- Kilbourne, E. D. Influenza Pandemics of the 20th Century.*Emer. Infectious Dis.*12.1. 2006; 9–14.
- Smith, N. M., Bresee, J. S., Shay, D. K., Uyeki, T. M., Cox, N. J., & Strikas, R. A. Prevention and control of influenza: recommendations of the Advisory Committee on Immunization Practices (ACIP). MMWR. Recommendations and reports: Morbidity and mortality weekly report. Recommendations and reports/Centers for Disease Control. 2006; 55(RR-10), 1-42.
- Hutchinson, E. C., von Kirchbach, J. C., Gog, J. R., & Digard, P. Genome packaging in influenza A virus. *Journal of general virology*. 2010; *91*: 313-328.
- 4. Taubenberger, J. K., & Kash, J. C. Influenza virus evolution, host adaptation, and

International Journal of Pharmaceutical Technology and Biotechnology

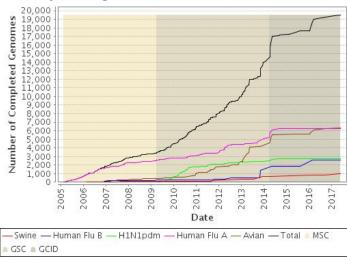
pandemic formation. *Cell host & microbe*. 2010;7:440-451.

- Watanabe, T., Watanabe, S., & Kawaoka, Y. Cellular networks involved in the influenza virus life cycle. *Cell host & microbe*. 2010;7:427-439.
- Munday, D. C., Surtees, R., Emmott, E., Dove, B. K., Digard, P., Barr, J. N., Hiscox, J. A. Using SILAC and quantitative proteomics to investigate the interactions between viral and host proteomes. Proteomics. 2012; *12*: 666-672.
- Kageyama, T.S., Fujisaki, E., Takashita, H., Xu, S,. Yamada, Y., Uchida, G., Neumann, T., Saito, Y., and M. Tashiro. Genetic analysis of novel avian A (H7N9) influenza viruses isolated from patients in China, February to April 2013. *Euro surveill* 2013; 18: 7-21.
- Gollery, M. Bioinformatics: Sequence and Genome Analysis. David W. Mount. Cold Spring Harbor, NY: Cold Spring Harbor Laboratory Press, 2004, 692 pp. paperback. ISBN 0-87969-712-1." *Clinical Chemistry* 51, no. 11 (2005): 2219-2219.
- Influenza genome project. Genomic sequencing center for infectious disease http://gcid.jcvi.org/projects/msc/influenza/ accessed on Mar 27, 2017

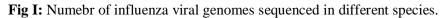
- 10. Influenza info for Health Professionals (http://www.influenza.org.nz/antivirals
 - accessed on Mar 27, 2017
- Fiore, A. E., Fry, A., Shay, D., Gubareva, L., Bresee, J. S., Uyeki, T. M., & Centers for Disease Control and Prevention (CDC). Antiviral agents for the treatment and chemoprophylaxis of influenza. Centers for Disease Control and Prevention, 2011.
- 12. Wang, K., Shun-Shin, M., Gill, P., Perera, R., & Harnden, A. Neuraminidase inhibitors for preventing and treating influenza in children (published trials only). Cochrane Database of Systematic Reviews, 2012(4).
- 13. Siston, A.M., et al., Pandemic 2009 influenza A(H1N1) virus illness among pregnant women in the United States. JAMA, 2010; 303: 1517 25.
- 14. FluID- a global influenza epidemiological data sharing platform (http://www.who.int/influenza/surveillance_m onitoring/fluid/en/) accessed on Apr 4, 2017
- 15. FluNet : Web Based tool (http://www.who.int/influenza/gisrs_laborator y/flunet/en/) accessed on Apr 4, 2017
- 16. Influenza Research Database (IRD) (https://www.fludb.org/brc/home) accessed on Apr 5, 2017
- FluWeb Historical Influenza Database, http://influenza.sph.unimelb.edu.au, accessed 02/04/2017

- FluOMICS (http://www.fluomics.org/news.html) accessed on Apr 3, 2017.
- 19. AboutGISAIDInitiative(http://platform.gisaid.org/epi3/)accessed onApr 3, 2017
- 20. GISAID's Comments on the Preliminary Findings of the PIP Framework Review Group 2016 http://platform.gisaid.org/epi3/app_entities/entiti es/downloads/ gisaid_comments_pip_rg_prelim _findings.pdf) accessed on Apr 3, 2017
- 21. Chang, S., Zhang, J., Liao, X., Zhu, X., Wang, D., Zhu, J., Feng, T., Zhu, B., Gao, G.F., Wang, J. et al. (2007) Influenza Virus Database (IVDB): an integrated information resource and analysis platform for influenza virus research. Nucleic Acids Res, 35, D376-380
- 22. IVDB: Influenza virus database. http://influenza.big.ac.cn/ accessed on Apr 2, 2017
- Brister J.R., Bao Y., Zhdanov S.A., Ostapchuck Y., Chetvernin V., Kiryutin B., Zaslavsky L., Kimelman M., Tatusova T.A. Virus Variation Resource - recent updates and future directions. Nucleic Acids Res. 2014; 42(Database issue):D660-665.

- 24. Bao Y., P. Bolotov, D. Dernovoy, B. Kiryutin, L. Zaslavsky, T. Tatusova, J. Ostell, and D. Lipman. The Influenza Virus Resource at the National Center for Biotechnology Information. J. Virol. 2008;82(2):596-601.
- 25. Liao, Y.C., Ko, C.Y., Tsai, M.H., Lee, M.S. and Hsiung, C.A., 2009. ATIVS: analytical tool for influenza virus surveillance. Nucleic acids research. 2009; 37:W643-W646.



Sequencing Production as of 2017-05-24



http://gcid.jcvi.org/projects/msc/influenza/

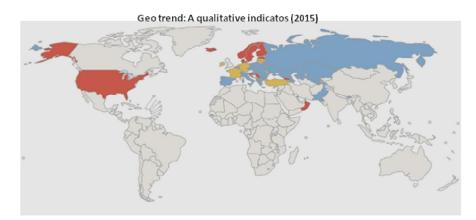


Fig II: Representation generated on the basis of query placed on geographical trends in FluID (http://www.who.int/influenza/surveillance_monitoring/fluid/en/)

Global circulation of influenza viruses

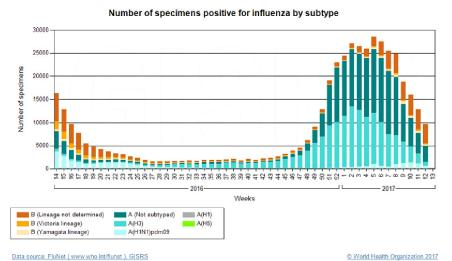


Fig III: Representation generated on the basis of query placed on influenza subtypes in 2016-17 in FluID

(http://www.who.int/influenza/surveillance_monitoring/fluid/en/)

Search Criteria	
	Population Type
Recording Methods	Spatial Type
	Population Size
	Population Size
Other Conditions	Country
	- county
	Period
Text Search	Record ID
TH-10 ments and in Aruta	Descent ID
Title/Comments contain text:	Record ID
Search Type (required):	

Fig IV: An interface available on FluWeb for acquiring requisite information

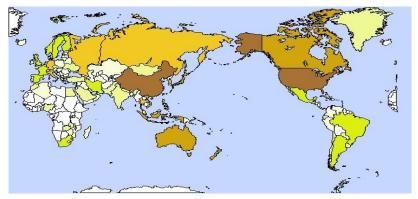


Fig V: Influenza virus sequence distribution based on epidemiological data (http://influenza.big.ac.cn)